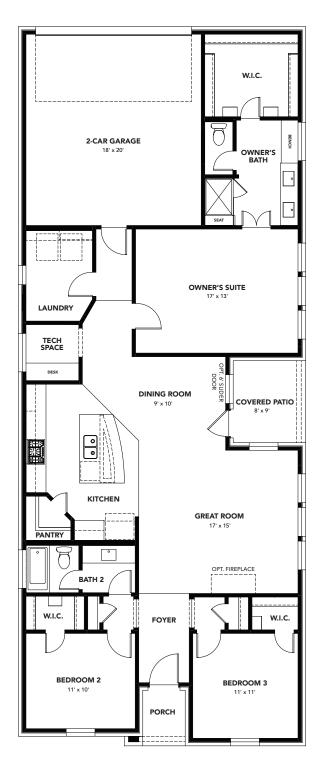
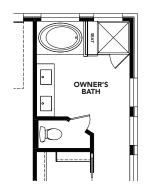


1,740 Approx. SQ FT 3 Beds 2 Baths 2-Car Garage





OPT. ENLARGED OWNER'S SHOWER WITH OPT. LUXURY OWNER'S SUITE

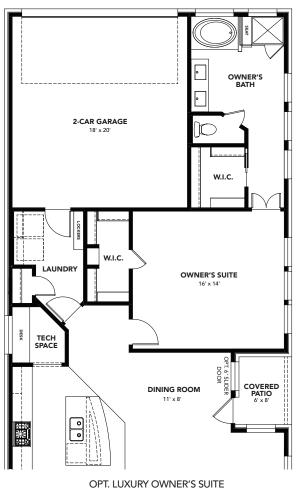


1-Story

OPT. OWNER'S WALK-IN SHOWER WITH OPT. LUXURY OWNER'S SUITE

LAUNDRY

STORAGE





OPT. PANTRY LOCATION















*NOT TO BE BUILT NEXT TO OR ACROSS FROM CARROLL WITH SAME ELEVATION



brightlandhomes.com